
South Shore Regional School Board



2017-2018 Budget

Approved October 25, 2017

TABLE OF CONTENTS

BUDGET SUMMARY	2
REVENUE	3
BOARD GOVERNANCE	4
OFFICE OF THE SUPERINTENDENT	5
FINANCIAL SERVICES	6
HUMAN RESOURCE SERVICES	7
SCHOOL SERVICES	
Summary	8
Further Breakdown of School Services	9-10
OPERATIONAL SERVICES	
Summary	11
Further Breakdown of Operational Services	12-13
OTHER NON-PSP PROGRAMS	14
REVENUE AND EXPENDITURE SUMMARY CHARTS	15
STAFF ANALYSIS (FULL TIME FOLUVALENTS)	16

South Shore Regional School Board 2017-2018 Budget Revenue & Expenditures

REVENUE	Budget 17/18			Budget 16/17	
Province of Nova Scotia	\$	61,360,200	\$	54,242,857	
Government of Canada - First Nations		305,400		319,130	
Municipal Mandatory		18,431,200		18,290,800	
Board Operations		1,798,845		455,950	
School Generated Funds		2,850,000		2,800,000	
TOTAL	\$	84,745,645	\$	76,108,737	

EXPENDITURES	Budget 17/18		Budget 16/17
Board Governance	\$ 238,278	\$	203,128
Office of the Superintendent	451,550		367,416
Financial Services	676,731		722,288
Human Resource Services	602,884		583,526
School Services	65,814,616		56,638,632
Operational Services	13,881,586		14,793,747
Other Non-PSP Programs	230,000		-
School Generated Funds	 2,850,000		2,800,000
TOTAL	\$ 84,745,645	\$	76,108,737

South Shore Regional School Board 2017-2018 Budget Revenue

	Budget 17/18]	Budget 16/17
PNS - Operating	43,632,890		44,824,500
PNS - Restricted	17,576,510		9,333,900
PNS - Capital	59,800		59,800
PNS - Other	91,000		24,657
First Nations/Other	305,400		319,130
School Generated Funds	2,850,000		2,800,000
Municipal - Mandatory	18,431,200		18,290,800
Board Generated Revenue	1,786,845		435,950
Interest/Investment	10,000		14,000
Sale of Assets	2,000		6,000
Total	\$ 84,745,645	\$	76,108,737

South Shore Regional School Board 2017-2018 Budget Board Governance

	Budget 17	//18	Budget 16/17
Salaries	142,	147	119,879
Benefits	7,	373	7,474
Travel	9,	250	8,650
Contracted Services		-	10,000
Supplies/Materials/Telecommunications	10,	950	12,000
Professional Development	20,	809	500
Dues - NSSBA	47,	749	44,625
Total	\$ 238,	278 \$	203,128

South Shore Regional School Board 2017-2018 Budget Office of the Superintendent

	Budg	get 17/18	В	Sudget 16/17
Salaries		248,326		216,258
Benefits		24,374		22,158
Travel		10,600		9,300
Contracted Services		127,500		67,000
Supplies/Materials/Telecommunications		35,800		45,700
Professional Development		4,950		7,000
Total	\$	451,550	\$	367,416

South Shore Regional School Board 2017-2018 Budget Financial Services

	Budg	get 17/18	E	Budget 16/17
Salaries		751,299		854,735
Benefits		180,025		203,690
Travel		9,800		3,500
Contracted Services		34,000		32,000
Repairs/Maintenance		2,500		2,000
Supplies/Materials/Telecommunications		2,500		4,479
Professional Development		5,400		6,185
Insurance		74,664		77,700
Other Expenses		(383,457)		(462,000)
Total	\$	676,731	\$	722,288

South Shore Regional School Board 2017-2018 Budget Human Resource Services

	В	udget 17/18	В	Sudget 16/17
Salaries		385,223		361,619
Benefits		105,561		115,858
Travel		17,400		12,500
Contracted Services		6,000		7,000
Repairs/Maintenance		29,000		29,000
Supplies/Materials/Telecommunications		13,700		9,550
Professional Development		46,000		48,000
Total	\$	602,884	\$	583,526

South Shore Regional School Board 2017-2018 Budget School Services

	Budget 17/18]	Budget 16/17
Salaries	49,329,997		48,146,950
Benefits	12,029,642		4,337,846
Travel	273,100		218,800
Contracted Services	1,143,400		1,201,500
Repairs/Maintenance	81,828		79,170
Conveyance	-		4,000
Supplies/Materials/Telecommunications	2,475,074		2,209,311
Professional Development	470,575		441,055
Insurance	11,000		-
Total	\$ 65,814,616	\$	56,638,632

South Shore Regional School Board 2017-2018 Budget School Services

	Budget 17/18	Budget 16/17
School Services Administation		
Salaries	826,996	1,127,598
Benefits	58,819	83,985
Travel	22,300	30,000
Supplies/Materials/Telecommunications	33,000	42,000
Professional Development	15,024	7,500
Total	\$ 956,139	\$ 1,291,083
School Costs		
Salaries	47,605,029	45,269,867
Benefits	11,872,740	4,117,959
Travel	78,900	38,300
Contracted Services	197,000	194,200
Supplies/Materials/Telecommunications	408,471	378,209
Professional Development	33,000	27,700
Insurance	11,000	-
Total	\$ 60,206,140	\$ 50,026,235
School Services PD		
Salaries	114,365	98,762
Benefits	8,993	444
Repairs/Maintenance	9,828	5,212
Professional Development	419,851	 386,855
Total	\$ 553,037	\$ 491,274

South Shore Regional School Board 2017-2018 Budget School Services

	Budget 17/18	Budget 16/17
International Students		
Salaries	300,387	327,365
Benefits	25,225	24,137
Travel	36,000	48,000
Contracted Services	720,400	892,300
Supplies/Materials/Telecommunications	83,000	117,500
Professional Development	2,000	2,000
Total	\$ 1,167,012	\$ 1,411,301
Special Education		
Salaries	483,220	1,323,358
Benefits	63,865	111,321
Travel	18,200	52,000
Repairs/Maintenance	12,000	12,000
Supplies/Materials/Telecommunications	17,350	40,941
Professional Development		14,500
Total	\$ 594,635	\$ 1,554,119
Program Grants		
Travel	117,700	50,500
Contracted Services	226,000	115,000
Repairs/Maintenance	60,000	61,958
Conveyance	-	4,000
Supplies/Materials/Telecommunications	1,933,253	1,630,661
Professional Development	700	2,500
Total	\$ 2,337,653	\$ 1,864,619
Total School Services	\$ 65,814,616	\$ 56,638,632

South Shore Regional School Board 2017-2018 Budget Operational Services

	Budget 17/18	Budş	get 16/17
Salaries	6,793,381	7	,107,260
Benefits	1,650,610	1	,766,684
Travel	64,500		65,600
Contracted Services	884,142		931,500
Repairs/Maintenance	719,597		859,434
Vehicle Expenses	1,322,670	1	,340,900
Conveyance	95,000		150,000
Supplies/Materials/Telecommunications	445,700		550,549
Utilities	1,836,300	1	,954,500
Professional Development	30,700		40,500
Insurance	273,668		273,620
TCA Expense	77,516		70,000
Other Expenses	(312,198)		(316,801)
Total	\$ 13,881,586	\$ 14	,793,747

South Shore Regional School Board 2017-2018 Budget Operational Services

	В	udget 17/18	I	Budget 16/17
Operations Administration				
Salaries		488,418		463,052
Benefits		105,473		102,390
Travel		14,000		16,000
Contracted Services		26,200		29,500
Vehicle Expenses		8,500		8,500
Supplies/Materials/Telecommunications		4,400		6,900
Professional Development		1,000		4,700
Total	\$	647,991	\$	631,042
Property Services				
Salaries		2,715,247		2,847,979
Benefits		658,375		723,956
Travel		4,000		9,000
Contracted Services		800,342		839,500
Repairs/Maintenance		609,948		643,600
Vehicle Expenses		65,970		70,700
Supplies/Materials/Telecommunications		178,600		261,900
Utilities		1,836,300		1,954,500
Professional Development		3,700		13,300
Insurance		207,468		203,400
TCA Expense		39,714		50,000
Other Expenses		(312,198)		(316,801)
Total	\$	6,807,466	\$	7,301,034

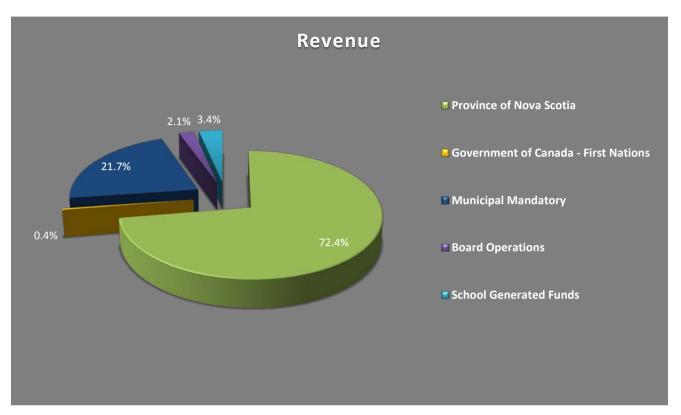
South Shore Regional School Board 2017-2018 Budget Operational Services

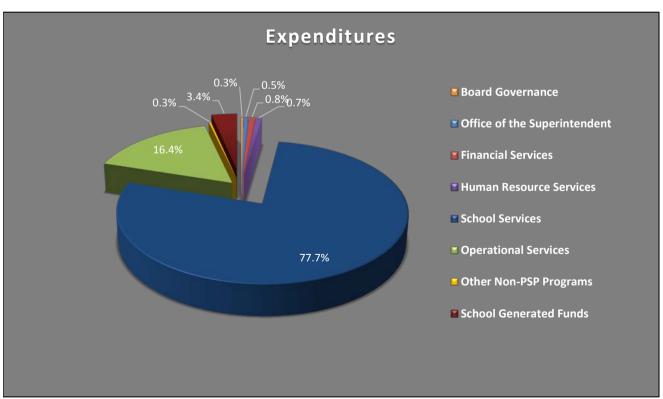
	1	Budget 17/18	Budget 16/17
Student Transportation			
Salaries		3,169,952	3,262,627
Benefits		773,122	797,678
Travel		36,500	30,600
Contracted Services		57,600	62,500
Repairs/Maintenance		27,000	34,000
Vehicle Expenses		1,248,200	1,261,700
Conveyance		95,000	150,000
Supplies/Materials/Telecommunications		45,550	45,900
Professional Development		26,000	19,000
Insurance		66,200	70,220
TCA Expense		37,802	20,000
Total	\$	5,582,926	\$ 5,754,225
Technology Services			
Salaries		419,764	533,602
Benefits		113,640	142,661
Travel		10,000	10,000
Repairs/Maintenance		82,649	181,834
Supplies/Materials/Telecommunications		217,150	235,849
Professional Development		-	3,500
Total	\$	843,203	\$ 1,107,446
Total Operational Services	\$	13,881,586	\$ 14,793,747

South Shore Regional School Board 2017-2018 Budget Other Non-PSP Programs

	Budget	17/18	Buo	dget 16/17
Salaries	11	0,563		-
Benefits	1	9,287		-
Travel		3,000		-
Supplies/Materials/Telecommunications	9	7,150		-
Total	\$ 23	0,000	\$	-

Revenue and Expenditure Summary Charts





SSRSB Staff Analysis (Full Time Equivalents)

Employee Group	17/18 FTE	16/17 FTE
Board Members	8.00	8.00
Management/Supervisors Non-Union (includes Directors, Coordinators, Managers, Supervisors, Facilitators and Early Childhood Educators)	25.40	21.70
,	20110	21110
Non-Union (includes Board Secretary, Language Monitors, Officers, Community Outreach Workers, Executive Assistants and Student Support Workers)	19.00	20.40
CUPE (includes Tradespersons, Groundskeepers, Building Operator, Building Specialists, Custodians, Mechanics and Bus Drivers)	163.92	170.63
NSGEU (includes Accounting Clerks, Payroll Clerks, Procurement Analyst, Information Technology Support Specialists, Administrative Assistants, Human Resource Clerk, and Dispatcher)	55.12	56.26
SEIU (includes Teacher Assistants, Librarian, Library Technicians and Library Clerks)	157.30	139.77
NSTU (includes Superintendent, Director of Programs and Student Services, Coordinators, Consultants, Principals, Vice Principals, Coaches, Teachers, Guidance Counsellors, Psychologists, Mentors, Severe Learning Disability Specialists and Speech Language Pathologists)	523.91	518.56
Grand Total	952.65	935.32